

# Referendum Considerations

School Board Work Session Dec. 10, 2020

## Purpose of Tonight's Discussion

- Review district current and future needs related to finances and facilities
- Gather feedback from board members
- Establish next steps



# **Finance Needs**

- Expiring operating levy = approximately \$12 million
- Other considerations:
  - Increasing operating costs
  - Program enhancements
  - Technology needs

# **Facility Needs**

#### Space

- Overcrowding in several schools
- Projected growth in Lake
   Elmo and Woodbury
- Facility improvements (Community Design Team)



# Understanding Financial Needs

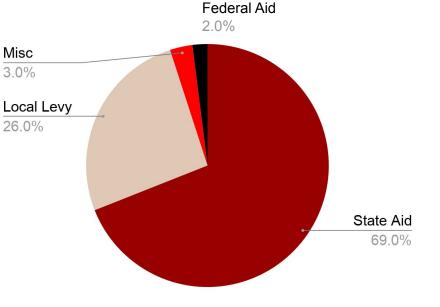




## **Our Revenue Sources**

Local Levy (property taxes)

- Voter Approved Referendum
  - Operating referendum (operating costs)
  - Capital projects (technology)
- Non-Voter Approved Levies
  - Other Post-Employment Benefits (OPEB) obligations
  - Q Comp
  - Long Term Facility Maintenance

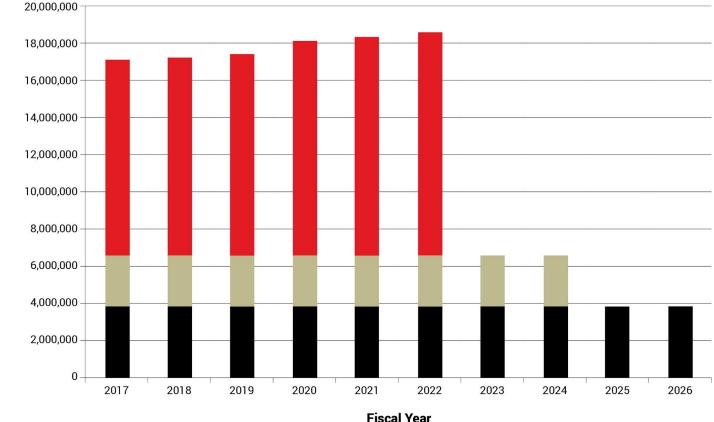




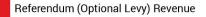
### ISD 834 Operating Fund Recap - 10 Year

**Snapshot** 

Referendum Revenue, Local School Board Approved and Local Optional Information







## Technology: The tools kids need to learn

<ul><li>Student devices</li><li>Teacher computers</li></ul>	Funding: Where We Are	Funding: Where We Should Be
<ul> <li>Interactive</li></ul>	Annual technology	Annual technology funding
classroom displays	investment = \$1.3 million	target = \$3.1 million
<ul> <li>Cameras</li> <li>Technology</li></ul>	<ul> <li>Equates to about</li></ul>	<ul> <li>Equates to about</li></ul>
infrastructure	\$155/student	\$370/student
Stillwater AREA PUBLIC SCHOOLS	Pulls \$1.3 million from general fund to cover technology needs	Frees up \$1.3 million in general fund; provides additional funds for other student needs

# Understanding Enrollment Needs





# **ENROLLMENT PROJECTIONS**

- First five projection years (2019-20 to 2024-25)
  - K-5 increases 55 to 180 students
  - 6-8 increases 89 to 149 students
  - 9-12 increases 112 to 123 students
- In ten years (2019-20 to 2029-30)
  - K-5 increases 43 to 190 students
  - 6-8 increases by 108 to 222 students
  - 9-12 increases by 323 to 388 students

10 year projection = 8,881 to 9,153 students

Increase of 501 to 773 students from 2019-2020 enrollment of 8,380

**Source:** Enrollment Projections, 5/20/2020, Hazel Reinhardt

## **COHORT SURVIVAL METHOD**

## **PROJECTIONS GRADES K-5**

#### High/High

School	2019-20	2020-201	2021-22	2022-23	2023-24	2024-25
Afton-Lakeland	479	494	503	526	537	542
Anderson	364	354	354	356	356	349
Brookview	480	503	529	549	549	559
Lake Elmo	697	701	738	758	763	747
Lily Lake	477	488	494	483	492	490
Rutherford	567	548	537	514	512	501
Stonebridge	433	422	432	431	434	437
Gate 4/5	55	60	65	70	75	80
Sum	3,552	3,570	3,652	3,687	3,718	3,705
District-wide	3,552	3,577	3,654	3,688	3,720	3,705
Difference	0	-7	-2	-1	-2	0

Source: Enrollment Projections, 5/20/2020, Hazel Reinhardt

# **COHORT SURVIVAL METHOD**

# **PROJECTIONS GRADES 6-8**

#### High/High

School	2019-20	2020-201	2021-22	2022-23	2023-24	2024-25
Oak Land MS	973	1,042	1,087	1,136	1,142	1,226
Stillwater MS	1,024	987	968	948	917	922
Sum	1,997	2,029	2,055	2,084	2,059	2,148
District-wide	1,997	2,028	2,054	2,083	2,057	2,146
Difference	0	1	1	1	2	2

**Source:** Enrollment Projections, 5/20/2020, Hazel Reinhardt

# Building Capacities



Building	Programmatic Capacity	
Afton-Lakeland	500	
Andersen	350	
Brookview	450	
Lake Elmo	675	
Lily Lake	525	
Rutherford	675	
Stonebridge	575	
Oak-Land Middle	986	
Stillwater Middle	1,232	
Stillwater Area High School and ALC	2,875	

# **Enrollment Survey Results**

Of the approximately 2,300 students who chose 100% Online Learning:

- About 66% are likely to return to our schools post-pandemic
- 40% are interested in online learning post-pandemic

Of the approximately 650 students who left our district for other options this year:

- 60% indicated Hybrid Learning was a major factor in their decision
- About 50% are likely to return to our schools post-pandemic



# LEVY is for *learning*



# Bond is for building



## **Referendum Options**

Туре	Operating Referendum	Bond Referendum	Capital Projects Referendum
Purpose	For operating expenses	For building construction	For capital and/or technology expenditures
Last Approved	November 2013 for eight years	May 2015	Not currently utilized in ISD 834
Election Options	LAST CHANCE TO RENEW General Election in November 2021	General Election in November or Special Election in February, April, May, August	General Election in November or Special Election in February, April, May, August



## **Next Steps**

#### **Consider levy request**

- Straight renewal?
- Renewal plus additional funds?
   Possible program enhancements?
- Technology levy?

#### **Consider bond request**

- When? Fall 2021 or later date?
- What projects to include?

#### **Resources:**

**Baker Tilly:** Community survey to measure public perceptions and tax tolerance

**Ehlers:** Financial analysis and tax impact information

**Kraus-Anderson**: Bond project costing and planning

### What additional information does the board need?

## **Supporting Materials**

Enrollment Projections, Hazel Reinhardt, 5/20/20

• <u>Presentation</u> and <u>Report</u>, 10/8/20

Community Design Team, 2/18/20

- Recommendation <u>Volume I</u> and <u>Volume II</u>
- <u>Review of Recommendation</u>, 11/5/2020 School Board Work Session

2019 Residential Survey, Morris Leatherman, 10/29/19

Presentation

Draft 2021 Referendum Timeline

